## THE Westmore

#CPOVE

CRAFTMARK HOMES®

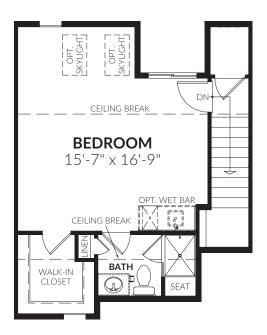
3-5 BR | 2-4 Full BA | 1-2 Half BA | 2-Car Garage



# Second Floor **OPT. DECK** 19'-0" x 8'-0" WINDOW W/ END **FAMILY ROOM** 19'-0" x 13'-4" WINDOW KNEE WALL/ W/ END OPT. OPEN RAIL RANGE COO PANTRY **KITCHEN** WINDOW W/ END **DINING ROOM** 13'-6" x 9'-0" POWDER

**STANDARD SECOND FLOOR** SHOWN WITH ELEVATION 1

Opt. Loft

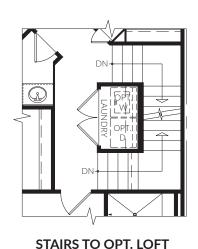


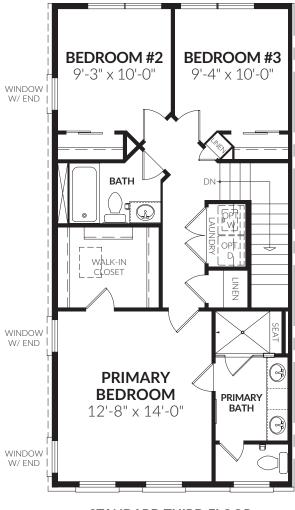
**OPT. LOFT FLOOR** 

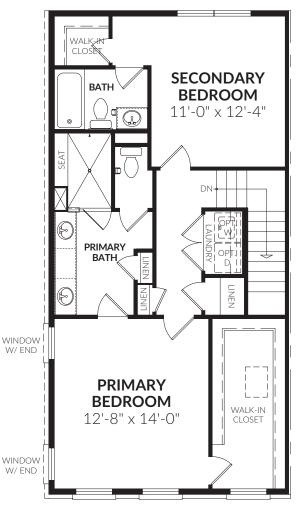


OPT. LOFT FLOOR
WITH END CONDITION

#### Third Floor



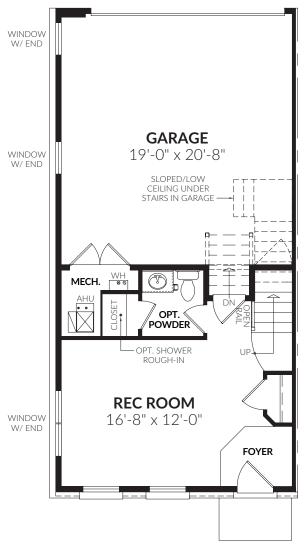




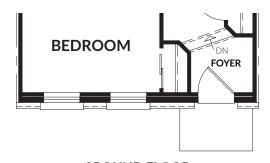
STANDARD THIRD FLOOROPT. ALTERNATE THIRD FLOORSHOWN WITH ELEVATION 1SHOWN WITH ELEVATION 1

#### CraftmarkHomes.com/TheGrove

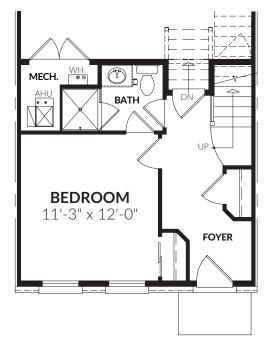
### **Ground Floor**



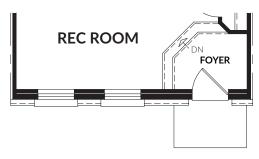
**STANDARD GROUND FLOOR**SHOWN WITH ELEVATION 1



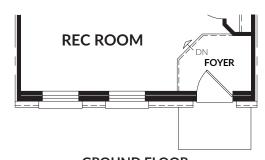
GROUND FLOOR WITH OPT. BEDROOM & BATH AND RAISED FOYER



**OPT. GROUND FLOOR**WITH OPT. BEDROOM & BATH



**GROUND FLOOR**WITH 2-STEP RAISED FOYER



**GROUND FLOOR**WITH 1-STEP RAISED FOYER



All artist's renderings are concepts, may show optional features and are subject to change without notice. Ask Sales Manager for details. All floor plans and elevations are approximate and subject to change without notice. Room sizes and window configurations may vary with elevation. All dimensions noted represent widest point of room. Doors are not to scale and do not reflect actual door sizes. \*Loft bedrooms/baths are subject to availability set by jurisdictions.



CRAFTMARK HOMES®